"Connect is a modular seating system based on the idea of finding perfect proportional connections between the different components of the sofa. The design shows a precise attention to details and has architectural principles derived from modernism. The sleek long lines give the sofa a modern yet timeless expression. Connect the modules to create a sofa of your choice."

— Anderssen & Voll



Designed by	Anderssen & Voll / 2012	
About the designer	Anderssen & Voll are two thirds of the former Norway Says and among the most prominent and successful Norwegian designers. They have formerly been named both Norwegian and Scandinavian Designers of the Year in Norway and have received international awards and recognition for their work with furniture, lighting, and home accessories.	
Environment	Indoor	
Country of Production	Slovakia	
Preassembled	Yes - but assembling of configuration is needed.	
Description	The Connect Modular Sofa brings a modern perspective to the typology, allowing for its user to customize the sofa for their exact spatial and aesthetic needs with 11 different modules. Designed with long, elegant lines, the Connect Modular Sofa's details of its small feet underneath for a hovering, light sentiment and pointy corners allow for the design to bring character to any space, all while complementing and enhancing its surroundings. Use the Connect Modular Sofa for a deep, modern comfort in any home, workplace, lounge area or hospitality setting.	
Material	Seat and back frame made in wood. Back frame is covered with cold-foam filing and cotton wadding. Seat is made with zig-zag springs, felt, cold-foam and cotton wadding. Each module is upholstered in high-quality textiles and are kept together with connecting metal brackets.	
Cleaning & Care	Remove non-greasy stains by carefully dabbing with a lint-free cloth or sponge wrung out in clean warm water. If necessary, clean by dabbing with soapy water. Finally, dab the surface with clean water. See kvadrat.dk or nevotex.com for further cleaning and maintenance instructions for your chosen textile. See kvadrat.dk, nevotex.com, Rossini Della Quercia or knoll.com for further cleaning and maintainance intructions for your chosen textile.	
Directional Modules	Right and left refers to the side when facing the product from the front.	



Width:

Depth: Seat Height:

Seat Depth:

Armrest Height:

Long Center (C)

Length: Height:

Width:

Depth:

Height:

Width:

Depth:

Seat Height:

Seat Depth:

Corner (E) Length:

Height:

Width:

Depth:

Height:

Width:

Depth:

Height: Width:

Depth:

Height:

Width:

Depth:

Seat Height:

Seat Depth:

Seat Height: Seat Depth:

Long Ottoman (H) Length:

Seat Height:

Seat Depth:

Right Open-Ended (G) Length:

Seat Height:

Seat Depth:

Left Open-Ended (F) Length:

Seat Height: Seat Depth:

Short Center (D) Length:

Dimensions

117 cm / 46"
70 cm / 27.5"
117 cm / 46"
92 cm / 36.25
42 cm / 16.5"
64 cm / 25.2"
56 cm / 22"
117 cm / 46"
70 cm / 27.5"

92 cm / 36.25" 42 cm / 16.5" 64 cm / 25.2" 56 cm / 22" 117 cm / 46"

117 cm / 46"

92 cm / 36.25"

42 cm / 16.5"

64 cm / 25.2"

117 cm / 46"

70 cm / 27.5"

117 cm / 46"

92 cm / 36.25"

42 cm / 16.5"

64 cm / 25.2"

92 cm / 36.25" 70 cm / 27.5"

92 cm / 36.25"

92 cm / 36.25"

42 cm / 16.5"

64 cm / 25.2"

92 cm / 36.25"

70 cm / 27.5"

92 cm / 36.25"

92 cm / 36.25"

42 cm / 16.5"

64 cm / 25.2"

117 cm / 46"

70 cm / 27.5" 117 cm / 36.25"

92 cm / 36.25"

42 cm / 16.5"

64 cm / 25.2"

117 cm / 46" 70 cm / 27.5"

117 cm / 36.25"

92 cm / 36.25" 42 cm / 16.5"

64 cm / 25.2"

117 cm / 46"

70 cm / 27.5" 117 cm / 46"

92 cm / 36.25"

42 cm / 16.5"

64 cm / 25.2"

56 cm / 22"


















Μυυτο

Ready-to-ship



Divina MD, Divina Melange, Fiord, Hallingdal, Ocean, Planum, Remix, Rime, Steelcut, Steelcut Trio, Twill Weave, Vancouver, Wooly

Upholstery consumption for A+B: Textile upholstery: 5,8 m / 6.34 yds C: Textile upholstery: 5,6 m / 6.1 yds customers' own D: Textile upholstery: 4,7 m / 5.14 yds material E: Textile upholstery: 5,5 m / 6.1 yds F+G: Textile upholstery: 5,1 m / 5.6 yds H: Textile upholstery: 3,4 m / 3.7 yds I: Textile upholstery: 2,9 m / 3.2 yds

J+K: Textile upholstery: 6,8 m / 7.4 yds



Tests, Labels δ Certifications	Eco-Labels & Certificates	DECLARE VOC — Bifma X 7.1 VOC — CDPH 01350
	Safety & Regulations	EAC Certificate Technical Bulletin (TB) TSCA Title VI – formaldehyde
	Strength, Durability & Stability	BIFMA X5.4 — Lounge & Public Seating EN 1022 Furniture EN 16139-L2 Furniture
		Upholstered Muuto products that have the Declare Living Building Challenge Compliant certification only have the certification when upholstered with the following Kvadrat textiles: Balder, Canvas, Clara, Clay, Coda, Divina, Divina MD, Divina Mélange, Fiord, Hallingdal, Hero, Remix, Re-wool, Rime, Steelcut, Steelcut Trio, Vidar and Twill Weave. EU/US versions upholstered with a large selection of Kvadrat textiles are tested to VOC CDPH 01350 and VOC Bifma X7.1.: Balder, Canvas, Clara, Clay, Divina, Divina MD, Divina Mélange, Fiord, Hallingdal, Hero, Remix, Re- wool, Rime, Steelcut, Steelcut Trio, Still, Vidar, Twill weave, Refine Leather and Easy leather.



CONNECT MODULAR SOFA—ORDER GUIDE

Designed with long, elegant lines, the Connect Modular Sofa's details of its small feet underneath for a hovering, light sentiment and pointy corners allow for the design to bring character to any space.

Create your own Connect Modular Sofa by choosing from II modules, following the guidelines below.

Visit planner.muuto.com to create your own configuration online.

Create your own Connect Configuration

1. SEATING MODULES

to your order.

Note

Select your desired seating modules.

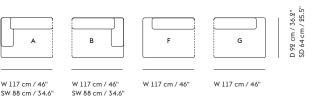
ottoman and not part of the sofa configuration

Add the item numbers of the desired textile separately

You can only connect seating modules with pre-mounted linking

brackets on the sides, illustrated here with dotted lines. Please note that the modules H δ I can only be used as a freestanding

END MODULES



END & LOUNGE MODULES

J к



W 117 cm / 46"

с

W 92 cm / 36.2" SW 88 cm / 34.6"

CENTER & CORNER MODULES

D

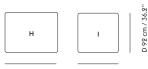


Е

W 117 cm / 46" SW 88 cm / 34.6"

W 117 cm / 46" SW 88 cm / 34.6"

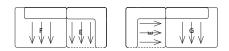
FREESTANDING MODULES



W 117 cm / 46" W 92 cm / 36.2

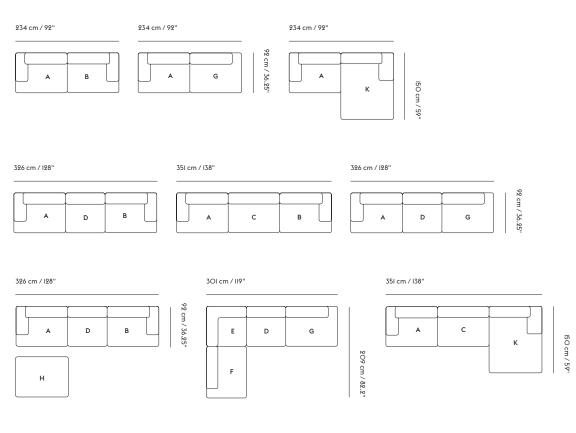
Textile direction

Corner Module E is designed to be used as corner. If used as End Module with armrest, the textile direction can differ. Modules connected on the left side of Corner Module E will have the same textile direction. The textile direction of modules connected on the right side will run into the opposite direction.





INSPIRATION FOR YOUR CONFIGURATION



General note

The total dimensions of the configurations are indicative and can vary depending on how close the modules are placed as well as how many modules are combined.





